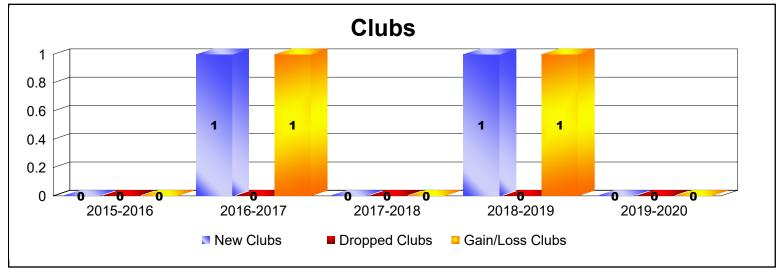
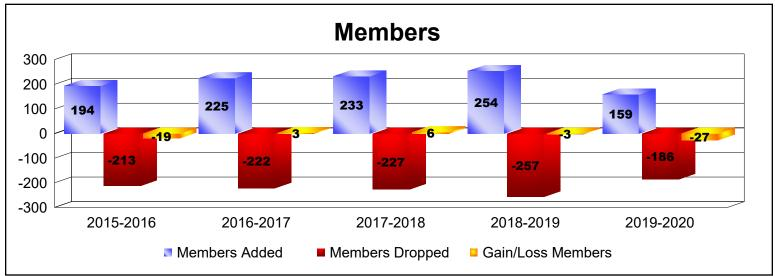
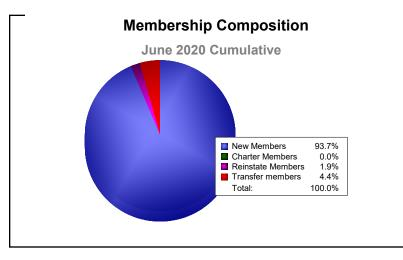
District N 2

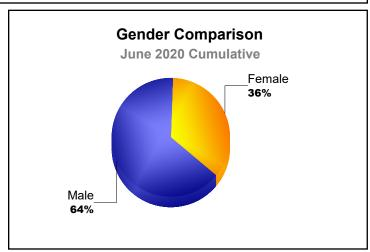
As of June 2020 Cumulative

Year	New Clubs	Dropped Clubs	Gain/ Loss Clubs	New Members	Charter Members	Reinstate Members	Transfer Members	Total Member Added	Total Members Dropped	Gain/ Loss Members
2015-2016	0	0	0	174	0	11	9	194	-213	-19
2016-2017	1	0	1	164	22	14	25	225	-222	3
2017-2018	0	0	0	199	0	9	25	233	-227	6
2018-2019	1	0	1	200	27	11	16	254	-257	-3
2019-2020	0	0	0	149	0	3	7	159	-186	-27
Average	0	0	0	177	10	10	16	213	-221	-8









MBR0065 Page 1 of 1 7/7/2020 3:43:18AM